

Detection And Identification Of An Employee Attrition Using Machine Learning Algorithm

¹Thalapaneni Penchala Naidu, ²Dr. B. Sankara Babu , ³K Saikumar, ⁴Bhavana Godavarthi, ⁵Paparao Nalajala,

¹Department of ECE, KoneruLakshmaiah Education Foundation, Guntur, AP, India-522502. Email1: penchalanaidu@kluniversity.in

²Professor Dept. of CSE, GokarajuRangaraju Institute of Engineering and Technology (Autonomous), Bachupally, Telangana <u>bsankarababu81@gmail.com</u>

³Research Scholar, ,Department of ECE, KoneruLakshmaiah Education Foundation, Guntur, AP, India-522502.Saikumarkayam4@gmail.com

⁴Dept. Of ECE, Institute of Aeronautical Engineering, Dundigal, Hyderabad E-mail: bhavana.bhanu402@gmail.com

⁵Dept. Of ECE, Institute of Aeronautical Engineering, dundigal, Hyderabad. E-mail: nprece@gmail.com

Abstract

This research paper proposes employee attrition is the major circumstance faced in many organizations or employee while a new employee joins or leaves the organization when they received offers from other organizations. Usually, organization faces this attrition when there is pressing need of employees due to mass retirements or while expanding the organization. Generally, any organization faces higher attrition rate for employment when they have more employment opportunities in market or recession time. Due to the demand for software goods across all industries, the software industry once suffered a significant attrition rate from employers due to large openings globally in the software business. The purpose of this research is to look at how objective elements influence employee attrition in order to figure out what factors influence a worker's decision to leave a company and to be able to predict whether a particular employee will leave the company using Machine Learning Algorithms.

Keywords: Employee Attrition, Company, Machine Learning.

I. Introduction

Attrition is a major issue, and it is very, very high up in the industry these days. This is the most important issue, which is covered by any organization. Although the term "ATTRITION" is widely accepted,

numeroushas loss to identify what is real and fatigue-Fatigue is alleged to be the progressive diminution of the number of employees, pensions, retirement, or death. Employee exhaustion, it is referred to as an Employee, abandonment, or lapse of the staff. This can be interpreted as a gradual decrease in the number of employees, pensions, retirement, or death. When it comes to the recycling of standards, where the average worker will vary from sector to sector, both in terms of their own standards, and those standards may be differences between the skilled and unskilled positions. The rapid completion of the wages for the payroll package is primarily responsible for the sluggish growth in employment, and, as a result of an increase in the attrition rate. Companies are faced with a huge challenge in the recruitment and retention of talent, and at the same time, they must deal with the loss of talent due to friction, which is related with the industry's decline of the voluntary activity of the rotation. The level of staff turnover leads to productivity losses, which could have long-term adverse consequences for the company, especially when considering the talent of leaves gaps in its ability to deliver, and the role of human resources is not just the loss of productivity, but also in a loss of performance from the team, and social assets. In view of the fact that the rate of staff turnover is a serious problem in every industry, companies are developing innovative business models to sustain success, talent. There is no way that allows you to have full control of the fatigue but you can, of course, we are limiting these indicators for the planning of the appropriate retention strategies. Every time you visit a well-trained, and well-suited employee leaves the organization, it creates a vacuum. Thus, the organization will lose important skills, knowledge, and business relationships. The modern managers, personal managers are very concerned in diminishing the level of consumption in the organization, and so that they can help to maximize productivity, the growth and development of the organization. Employee proceeds are one of the most important issues that an association may face during the entire life-cycle, because it is difficult to predict, and often makes rather obvious shortcomings in the organization of the workers. Service companies have to recognize that the use of the services may be affected, and the overall performance of the company can be significantly reduced, and, therefore, customers can be reduced when employees are suddenly left. Retention of staff is a serious and continuous process. One of the main challenges for managers is to understand that it is their accountability to generate and maintain a good service, a friendly environment. Managers have to accept it and understand it, and that it is of such fundamental principles, show their objectives, the nature and motivation of their employees. However, the employee has been dismissed is aactuality for every business. If the situation was not handled well, the departure of key personnel could result in a decline in productivity. The organization may need to hire new people and learning from them is the tool that can be used, that is, it takes a long time to come. Most of the organizations are interested in knowing who is at risk of leaving.

II. Related Work

The progressive loss of personnel over time is referred to as employee attrition. The majority of literature on employee attrition divides it into two categories: voluntary and involuntary. Involuntary attrition is defined as an employee's error in which the organization fires the employee for a variety of reasons. When an employee departs a company voluntarily, it is known as voluntary attrition. Age, wage, and job satisfaction were found to be the strongest predictors of voluntary attrition in a meta-analytic evaluation of voluntary attrition. Other research has found that a variety of other factors, like as working environment, job satisfaction, and possibility for advancement, all play a role in voluntary attrition. Organizations strive to avoid employee attrition by utilizing machine learning algorithms to forecast the likelihood of a person leaving and then taking proactive efforts to prevent it. AMARAM 2005 stated that, it is recognized that the need is not merely to reduce attrition rates through the implementation of various retention strategies, but rather to identify the right candidates at the time of recruitment, so that they identify with the organization and continue to prove to be assets for the company, cultural shock is something thatOrganizations must strike the appropriate balance between pampering their employees and exacting maximum labor from them; any of these, when overdone, may lead to discontent and, as a result, attrition.[4] Park 2013, Employees will be more driven to accomplish their tasks successfully if they have ownership of their work, according to a study. This necessitates providing employees with sufficient independence and power to do their responsibilities, allowing them to feel ownership of the end outcome. [6] The essence of supervision, according to Booyens 2013, is evaluating the organization's efficacy, both vertically and horizontally, and ensuring that resources are used appropriately and correctly, errors are corrected, standards are maintained, and objectives are met. Supervisors, according to Falkenburg and Schyns, provide them with social assistance.

As stated by Nel, et al. 2013, The point when a representative joins an organization, also those livelihood contract, Typically a mental agreement will be built the middle of manager Also representative with admiration to the thing that each ought further bolstering anticipate of the different. Habeck, Kroger Also tram 2013 include that mental contracts comprises of the people convictions in regards the terms Furthermore states of the trade assertion between themselves Furthermore their associations. [7] Booyens 2013, depicted introduction may be those customize preparation of the distinct representative with the goal that he/she turns into familiar with the prerequisites of the vocation itself. Those point of the introduction may be will be compelling And hint at profitable worth of effort execution by those new Worker. The introduction transform means toward diminishing anxiety, making An sure mentality towards those manager And aid in making reasonable fill in desires. [8] Ichniowski 2013 asserts that chances for social contacts need aid profoundly essential components for working states. Social contacts alludes of the

supporting works that a representative gets starting with colleagues, administrators alternately subordinates which can be a support the middle of anxiety Also wellbeing. Interpersonal relations allude on individual And attempting cooperation's the middle of the Worker And different people he/she meets expectations with. These incorporate cooperation, teapot Furthermore offering about as relatable point goals, bad social relationship the middle of workers in the association will prompt representative truancy Also inevitably on disappointments and outrage on his/her staff turnover. [9] Nel, etal, 2014; George Furthermore Jones, 2013 expressed that worth of effort substance may be an additional fundamental result in to wearing down (work content alludes of the amount of fill in which will be performed By the Worker at whatever provided for time). Mouton 2013 stated that quantitative over-burden includes Hosting excessively fill in should do in the long run accessible And need been connected with stress related ailments for example, coronary illness Also At last disappointments and outrage on his/her staff turnover. In the setting about voluntary disappointments and outrage on his/her staff turnover, when the Worker relates those worth of effort load with pay and reductions which might make observed to a chance to be more level over the measure about worth of effort performed, worth of effort over-burden might At that point actuate staff turnover expectation. [5] Kevin et al. 2014 need stated that although, there may be no standard structure to seeing the representatives turnover methodology in any case an extensive variety for Components would advantageous in foreseeing worker turnover. Henry Ongori 2014 inferred On as much examine that representatives are the long haul speculations clinched alongside an association Also in that capacity oversaw economy if energize occupation redesign, assignment autonomy, undertaking hugeness and errand identity, open book management, strengthening of employees, recruitment And Choice must a chance to be carried out scientifically for those objective of holding representatives Also diminishing worker turnover. Hamermesh 2014, contemplate accentuated each manager, boss Also entrepreneur need should comprehend the complexities from claiming staff turnover in front of settling on the To begin with work force choice. An inaccurate advancement or terminating might prompt lost gainfulness and in addition reduced devotion from workers. The purpose staff turnover is to remainnecessaryworkers in positions best suitable to their skills [6]

III. Methodology

For developing the system certain methodologies are used. The methodology used in this project is Machine Learning.

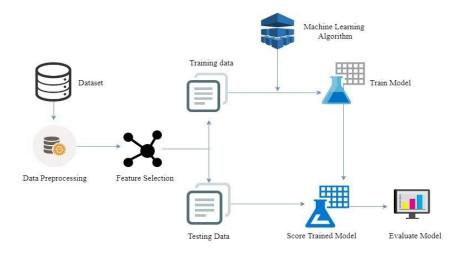


Figure.1. Architecture model

Classification methods have been an integral part of the applications of machine learning and data mining. Around 70 percent of the troubles in data science are a categorization of troubles. Here are a variety of options for the identification of the problems, but in any forests, it is also a very common and convenient, the falling off is a technique for solving dual classification problems.

Random Forest Classifier

A Random Forest is supervising learning method utilized for categorization and deterioration. Though, it is mostly utilized for the categorization task. As we all identify, the forest is composed of trees, and more trees there are, the stronger the trees. Also, the random forest algorithm to create a decision tree, for example, in the data, and then, with a forecast of all of them, and, in the end, the best solution is to vote. This is an ensemble technique that is better than that of a decision tree, as it reduces the over-fitting due to the averaging of the results.

One of the main advantages of random forest is utilized for both categorization and deterioration troubles, in bybulk current machine learning systems. Think of a random forest for the classification, because the classification is an essential building block for machine learning. Below, you can see what you can do, random forest and trees; it will look something like this:

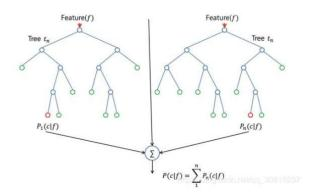


Figure.2. Random forest and trees

A random forest is almost the same hyperparameters as in a decision tree, or a bag of access restrictions. Providentially, there is no need to connect the decision tree by the bag, to organize it, since you can make use of the classifier-in the random forest class. Using a random forest, and allows you to work with a regression test with the help of the algorithm.

In a random forest and adds a new case in order for the model to develop a tree. Instead of having to search for the most significant role in the creation of a website, look for the best feature along with a random subset of the features. These consequences in a wide range, that usually leads to an improved model.

For this reason, a random forest, the node partitioning algorithm that takes into account just as a random set of abilities. You can even see the trees, random, moreover, with the help of separate thresholdsby everycharacteristic, rather than looking for at the best probable thresholds (as a regular decision tree to do so).

The collected data consists of about 1,470 records, and 35 attributes, as well as the target attribute, and Employee Attrition. In order to predict employee attrition, we need to have in order to build a machine learning model. For this purpose, it will be used in Jupiter notepad and a butt to implement it allby building of machine learning, which contains following steps.

- a. Data Preprocessing
- b. Feature Extraction
- c. Model Training
- d. Prediction
- e. Deployment to Prediction

Data Collection

The accuracy of our model is determined by the quantity and quality of your data. This stage usually results in a data representation (Guo simplifies to specifying a table) that we will use for training. Using precollected data from Kaggle, UCI, and other sources still counts as part of this stage.

Data Preprocessing

Data preprocessing includes 5 steps. They are Importing Libraries and Reading the dataset, check the missing values and considering the co relational heatmap, separating the independent and dependent variables, converting the data into numpy array and performing encoding on categorical variables and splitting the dataset for training and testing.

Firstly we need to import the data to the operating environment. For loading the data sets and to preprocess them we need to import the libraries such as pandas, numpy and matplotlib for visualization. Then check for any missing values in the dataset. Separate the independent and dependent variables. Now perform encoding on categorical variables. Encoding categorical variables is that we are not able to pass the text data of the system, since these algorithms include the mathematical calculations that do not support the commands, so they have to be coded in a numerical variable. And we will encrypt it using a binary representation, and without the assignment of the numbers straight, because the assignment can be related to their priority. For the coding of categorical, text variables, we have used the sklearn package. This can be done by converting the data to a numpy array.

We have splitted the dataset as 70% of the data to train the model and 30% to test the model. For this we need to import the "train_test_split" from sklearn package. In this splitting we use class which have attributes like test_size that specifies the percentage of test data and random_state that can have values 0 or 1 which is used to set the test data from the dataset.

In this the variables x_train, y_train refers to the training data and x_test, y_test refers to the test data. The train values are passed for training the model and the test values are passed for testing the model developed.

Model Training

To train the model we need to import the required model. As we are using the Random forest Classifier, we need to import the RandomForest class form sklearn. Ensemble_model library. And the model is trained by passing the train data (x train and y train).

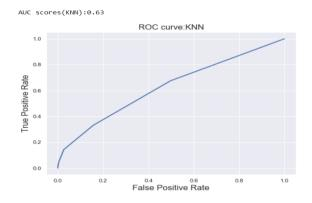
Predicting and finding Accuracy score

Now we check the trained model by predicting the test data of dependent variable(y_predict) using the test data of independent varibles(x_test). Now the accuracy score is predicted using both the predicted data(y_predict) and the original data(y_test). On calculating we got accuracy score about 83% which is a good accuracy rate. The Confusion matrix gives us a lot more complete picture of the accuracy score and what's going on with our labels; we can see which labels were predicted correctly and which were erroneously.

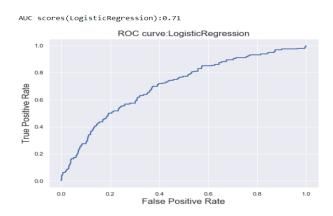
Results & Analysis

This system predicts the employee attrition in a company or in an organization. By the assist of machine learning algorithms we can predict employee attrition. Based on the attributes like age, role, daily rate, work experience, monthly income, education, business travel, department etc, the job attrition will be predicted. The algorithms used are KNN, Logistic regression, Support vector classification, Decision tree classifier and Random forest classifier.

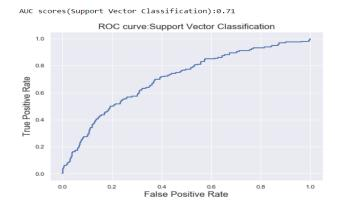
Case i:



Case ii:

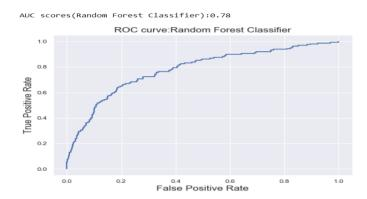


Case iii:



Case iv:

Case v:



Discussions

Most of the employees in the course of the study, suggestions are made for improving the conditions of work and the motivation of the workers. Therefore, companies should pay close attention to the factors that they will be able to develop it in-house. Although the employees are satisfied with their work, studies have shown that most of the employees prefer to change jobs because of the lack of opportunities for

growth in the future. This allows the companies to look for are several innovative technologies to reduce their fatigue, which makes them the opportunities to develop. Companies will have to hold regular meetings to get to know some people. The organization needs to focus in the field of meetings. Companies offer courses, such as development, personal development, and corporate self-improvement for the three-to-six-months, as soon as the status is to be changed, and that the appropriate exploitisfull. It is enhanced to take this course in the future.

Conclusion

Our project Employments machine taking in models with anticipate what workers will a chance to be less averse on clear out provided for portion qualities. Such model might help an association foresee Worker wearing down and characterize a methodology to decrease such exorbitant issue. For every employee, What's more with if the Worker exited alternately not (attrition), there need aid qualities / Characteristics for example, age, representative role, every day rate, occupation satisfaction, a considerable length of time in those company, quite some time previously, present role, and so forth. Dependent upon a few machine Taking in calculations such as logistic regression, KNN, help vector classifier, choice tree classifier Also irregular woods classifier, we ordered the representative wearing down. The calculation that generated those best outcomes for the accessible dataset is that irregular woodland classifier. It uncovers those best accuracy rate (78%) which best suited for the employee attrition.

Future Enhancement

For the future work, we propose a method that allows for the programming of the effectiveness of the prediction of the availability of the staff, based on in-depth learning can be improved. First, to improve the accuracy, you need to gather more data about the employees and the organization. Other current economic data highlights the role of remote job opportunities in the employee's value to the job and the employee with the rotation of the structure. In the future research, it may improve the analysis by taking into account the new opportunities for employees, as well as the adverse working conditions, such as damage and are at risk and poor prospects of promotion, discrimination, and low social support were positively associated with the intention of the employee to the rotation.

References

- 1. Fallucchi, F.; Coladangelo, M.; Giuliano, R.; William De Luca, E. Predicting Employee Attrition Using Machine Learning Techniques. Computers **2020**, 9, 86.
- 2. Yedida, R., Reddy, R., Vahi, R., Jana, R., GV, A., and Kulkarni, D., "Employee Attrition Prediction",

- <i>arXiv e-prints</i>, 2018.
- 3. S. S. Alduayj and K. Rajpoot, "Predicting Employee Attrition using Machine Learning," 2018 International Conference on Innovations in Information Technology (IIT), 2018, pp. 93-98, doi: 10.1109/INNOVATIONS.2018.8605976.
- 4. RohitPunnoose and Pankaj Ajit, "Prediction of Employee Turnover in Organizations using Machine Learning Algorithms" International Journal of Advanced Research in Artificial Intelligence(IJARAI), 5(9), 2016. http://dx.doi.org/10.14569/IJARAI.2016.050904.
- 5. Lavanya, D. (2017). A Study on Employee Attrition: Inevitable yet Manageable.
- Zhao Y., Hryniewicki M.K., Cheng F., Fu B., Zhu X. (2019) Employee Turnover Prediction with Machine Learning: A Reliable Approach. In: Arai K., Kapoor S., Bhatia R. (eds) Intelligent Systems and Applications. IntelliSys 2018. Advances in Intelligent Systems and Computing, vol 869. Springer, Cham.https://doi.org/10.1007/978-3-030-01057-7_56
- 7. Dr. R. S. Kamath | Dr. S. S. Jamsandekar | Dr. P. G. Naik "Machine Learning Approach for Employee Attrition Analysis" Published in International Journal of Trend in Scientific Research and Development (ijtsrd), ISSN: 2456-6470, Special Issue | Fostering Innovation, Integration and Inclusion Through Interdisciplinary Practices in Management, March 2019, pp.62-67.
- 8. M.Jhaver, Y. Gupta and A. K. Mishra, "Employee Turnover Prediction System," 2019 4th International Conference on Information Systems and Computer Networks (ISCON), 2019, pp. 391-394, doi: 10.1109/ISCON47742.2019.9036180.
- 9. Patel, A., Pardeshi, N., Patil, S., Sutar, S., Sadafule, R.S., & Bhat, S. (2020). Employee Attrition Predictive Model Using Machine Learning.
- Yiğit, I. O., and Shourabizadeh, H. 2017. An approach for predicting employee churn by using data mining. In 2017 International Artificial Intelligence and Data Processing Symposium (IDAP) (Malatya, Turkey, September 16-17, 2017). IEEE. DOI=https://doi.org/10.1109/IDAP.2017.8090324